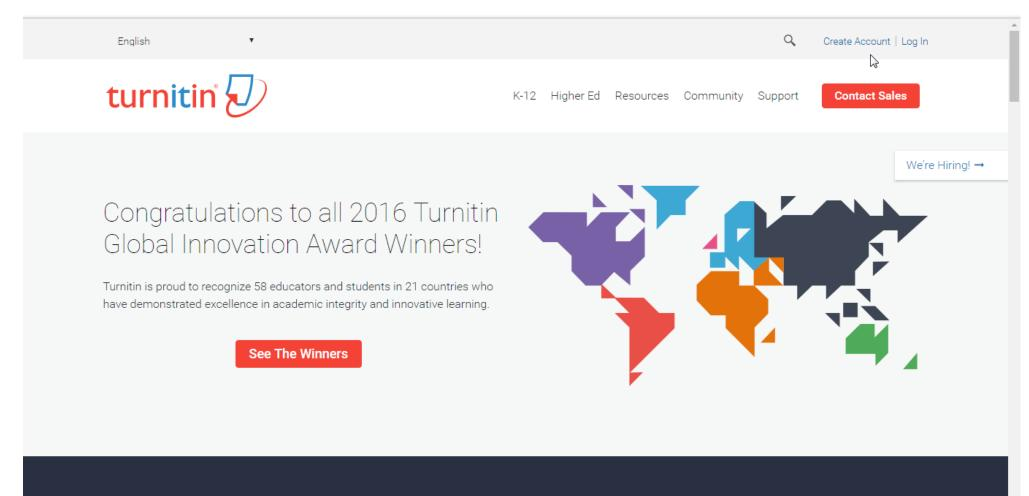


CHS Student Instructions

Select "Create Account" and then select "Student" (unless you have already signed up for an account in another class)



Truetad by 15 000 Institutions and 20 Million Students

Enter you Class ID and enrollment password. Your teacher will give you this information Then set up your account with your email.

turnitin		
	Create a New Student Account	
	Class ID Information All students must be enrolled in an active class. To enroll in a class, please enter the class ID number and class enrollment password that you were given by your instructor. Please note that the password and pincode are case-sensitive. If you do not have this information, or the information you are entering appears to be incorrect, please contact	
	your instructor. Class ID	
	Class enrollment password User Information	
	Your first name	
	Your last name	

Now you are logged in to Turnitin.com Click on the class you're working in.

turn	itin				Cesar Garci	a UserInfo	Messages (1 ne	w) Student 🔻	v English ▼ ·	(?) Help Logou
All Classes	Enroll in a Class Wh	at is Plagiarism?	Citation Help							
NOW VIEWING:	HOME									
	page ident homepage. The homepage s i can submit a paper. For more inf				ne enroll in a class butto	n. Click a class	aname to open yo	ur class homepa	ge for the class. Fro	m your
Creeks	side High School									
Class ID	Class name		Instructor						Status	Drop class
13939586	Test Class #1		Heidi He	S					Active	ŵ

Usage Policy Privacy Pledge Helpdesk Research Resources	

Now you select which assignment you will be submitting.

Cesar Garcia User Info Messa	sages (1 new) Student ▼	English 🕶 🕜 Help	Logout						
NOW VIEWING: HOME > TEST CLASS #1 Welcome to your new class homepage! From the class homepage you can see all your assignments for your class, view additional assignment information, submit your work, and access feedback for your papers. Hover on any item in the class homepage for more information.									
Class Homepage									
This is your class homepage. To submit to an assignment click on the "Submit" button to the right of the assignment name. If the Submit button is grayed out, no submissions can be made to the assignment. If resubmissions are allowed the submit button will read "Resubmit" after you make your first submission to the assignment. To view the paper you have submitted, click the "View" button. Once the assignment's post date has passed, you will also be able to view the feedback left on your paper by clicking the "View" button.									

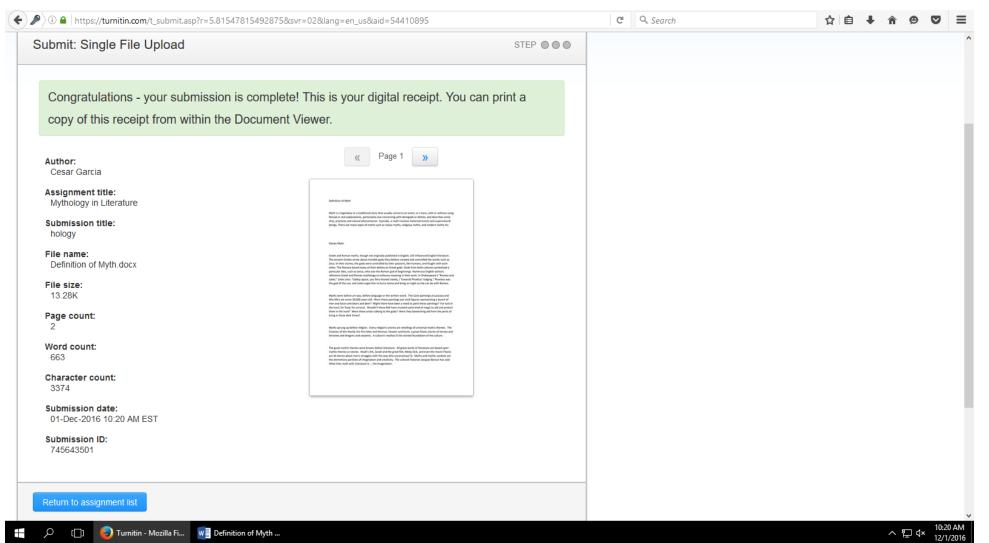
Assignment Inbox: Test Class #1						
	Info	Dates	Similarity			
Test Research	()	Start 03-Nov-2016 10:48AM Due 10-Nov-2016 11:59PM Post 11-Nov-2016 12:00AM		Submit View		
Mythology in Literature	0	Start 30-Nov-2016 12:51PM Due 01-Dec-2016 11:59PM Post 02-Dec-2016 12:00AM	Not Available	Submit View		

Copyright @ 1998 - 2016 Turnitin, LLC. All rights reserved

10:21 A

~口ぐ

You will receive a "receipt" verifying your assignment is submitted.



Originality Reports – This assignment was 87% plagiarized.



About this page

This is your assignment inbox. To view a paper, click the paper's title. To view an Originality Report, click the paper's Originality Report icon in the similarity column. A ghosted icon indicates that the Originality Report has not yet been generated.

Mythology in Literature

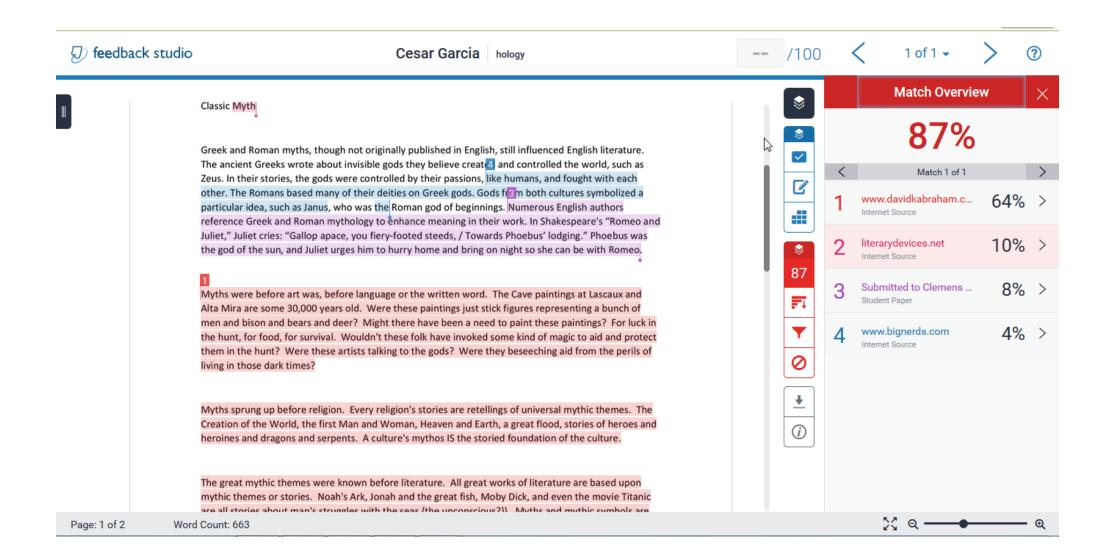
INBOX | NOW VIEWING: NEW PAPERS V

Submit File GradeMark Report Edit assignment settings Email non-submitted								
	AUTHOR	TITLE	SIMILARITY	GRADE	RESPONSE	FILE	PAPER ID	DATE
	Cesar Garcia	hology	87%	1	0	0	745643501	01-Dec-2016

Copyright © 1998 - 2016 Turnitin, LLC. All rights reserved.

Usage Policy Privacy Pledge Helpdesk Research Resources

The Originality Report even identifies what parts of the assignment were taken from exactly what website.



Follow this link to get started with

